

# AV600 Powerline Wi-Fi Extender

Instant Wi-Fi & Wired Network Everywhere







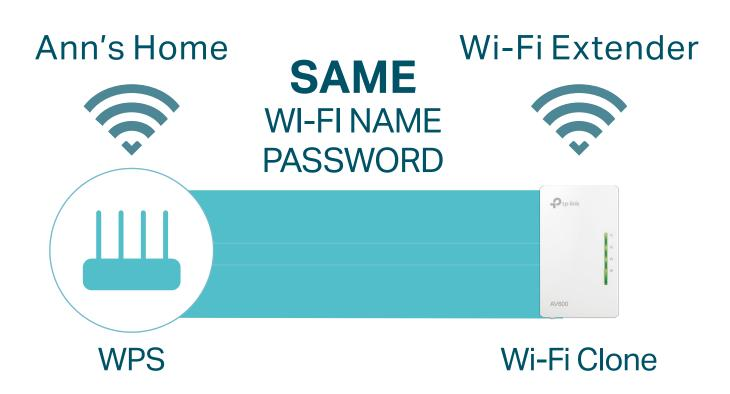


**TL-WPA4220** 

# Highlights


#### Simple Setup with Wi-Fi Clone

Copy your wireless network name (SSID) and password from your router instantly by pressing the Wi-Fi Clone button.



#### Settings in Sync with Wi-Fi Move

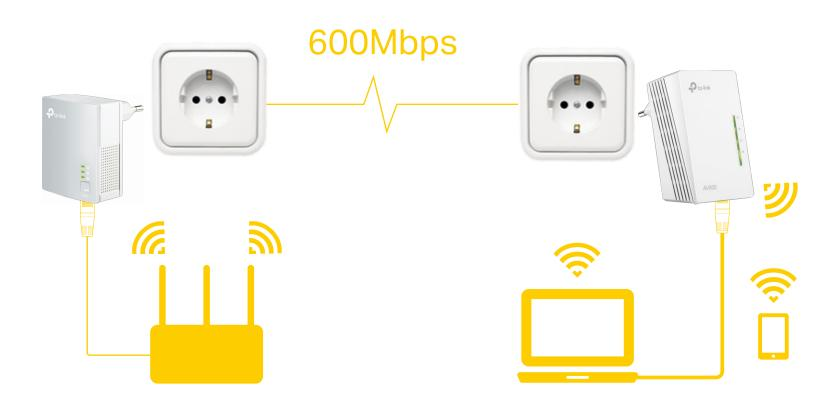
Any changes made to network settings will be automatically applied across the entire network.



# Highlights

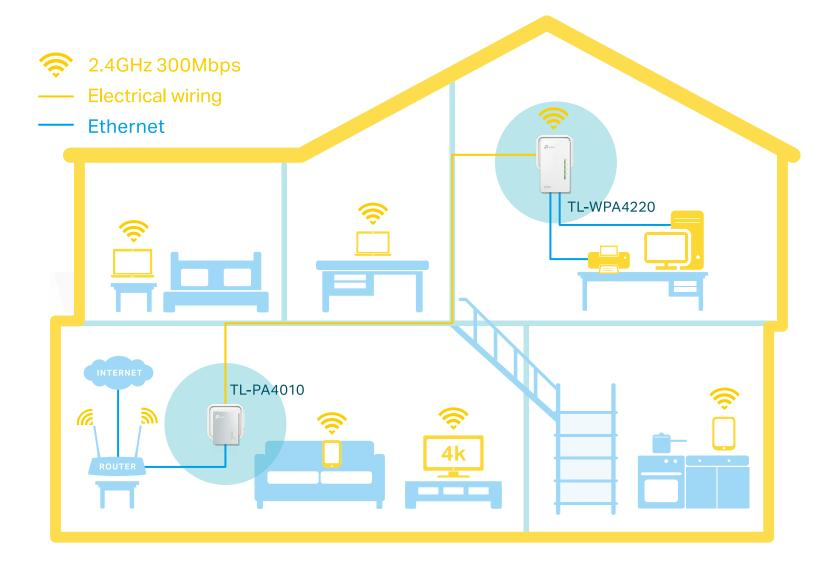
## 600Mbps over Powerline

HomePlug AV standard providing up to 600Mbps high speed data transmission over a home's existing electrical wiring, ideal for lag-free HD or 3D video streaming and online gaming.



## 300Mbps Wi-Fi

Extend 300Mbps wireless connections to previously hard-to-reach areas of your home and office.



#### **Features**



- · Wireless N Standard Wi-Fi speed of up to 300Mbps
- HomePlug AV Provides up to 600Mbps high-speed data transmission over a home's existing electrical wiring
- Multiple Ethernet Ports Create faster connections with PCs, consoles, STB and more
- · Speed Optimization Supports IGMP managed multicast IP transmission, optimizing IPTV streaming



- Wi-Fi Clone Allows powerline extenders to copy the network name (SSID) and password from your router with one simple touch
- Wi-Fi Move Automatically adopts Wi-Fi settings from your existing powerline network
- TP-Link tpPLC Allows you to easily manage your network using the intuitive tpPLC App or the tpPLC Utility
- · Plug, Pair and Play Set up your powerline network in minutes



## Security

- Pair Button Provides a connection with 128-bit AES encryption, at the touch of "Pair" button
- Parental Controls Manage when and how connected devices can access the internet
- Encryptions for Secure Network WPA-PSK/WPA2-PSK encryptions provide active protection against security threats



· 300 meters Range – Up to 300 meters/1000 feet range over existing electrical wiring

## Specifications

#### Hardware

· Transmission Speeds:

Powerline: up to 600 Mbps

Ethernet: 10/100 Mbps

· Standards and Protocols:

HomePlug AV, IEEE 1901, IEEE 802.3, IEEE 802.3u, IEEE 802.11b/g/n

· Interface: 2 Ethernet Ports

· Plug Type: EU

· Button: Pair, Reset, Wi-Fi Clone

· LED Indicator: Power, Powerline, Ethernet, Wi-Fi

• Dimension (W x D x H):  $3.7 \times 2.1 \times 1.6$  in. (94 × 54 × 40 mm)


· IGMP: IGMP v1/v2/v3

· Power Consumption: Maximum: 5.6W, Typical: 5.2W

· Range: Up to 300 meters/1000 feet over existing electrical wiring

· Compatibility:

Compatible with all HomePlug AV & AV2 standard powerline adapters



## **Specifications**

#### Software

· Modulation Technology: OFDM

· Security:

Wireless: WPA-PSK / WPA2-PSK, WEP Encrptions

Powerline: 128-bit AES Encryption

· Management Tools:

tpPLC-Scan the QR code to download TP-Link tpPLC App







Or download new tpPLC Utility on PCs: www.tp-link.com.



#### Others

· Package Contents

AV600 Powerline Wi-Fi Extender: TL-WPA4220

Ethernet Cable

Quick Installation Guide

Certification

CE, RoHS

· System Requirements

Windows 10/8.1/8/7/Vista/XP, Mac OS, Linux

· System Requirements for tpPLC Utility

Windows 10/8.1/8/7/Vista/XP and Mac OS X (10.7 or later)

· Environment

Operating Temperature: 0°C~40°C (32°F~104°F)

Storage Temperature: -40°C~70°C (-40°F~158°F)

Operating Humidity: 10%~90% non-condensing

Storage Humidity: 5%~90% non-condensing

www.tp-link.com

<sup>\*</sup> Listed AV and Wi-Fi speeds refer to the theoretical maximum physical-layer data transfer rate. Actual data speeds vary and are influenced by the home's Wi-Fi/electrical/physical environment, and if adapters are placed on the same home circuit.

Specifications are subject to change without notice. TP-Link Technologies Co., Ltd. All rights reserved.